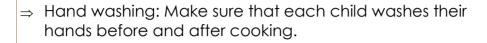
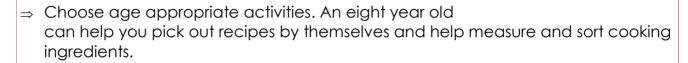
November 2008 PARENT Newsletter

Cooking with the Kids

ith Thanksgiving around the corner, it's a good time to introduce kids to the kitchen.

Here are some tips to follow when kids are in the kitchen:





- ⇒ Make sure you have all the products before you start cooking. This will help them stay involved and not get bored.
- ⇒ Show them the proper way to use utensils and knives. If they are old enough to use a knife, teach them to cut AWAY from themselves.
- ⇒ Remember to never let children eat raw or uncooked products. Raw eggs are especially a source of salmonella—that means no homemade cookie dough!

Remember to praise whatever they do. You are creating a wonderful tradition for kids!

Greet your guests at Thanksgiving this year!

ant to remind everyone to give thanks? Making a Thanksgiving sign with your children is an easy, fun way to not only remind kids to give thanks but everyone around them.

- ⇒ Objects from nature like leaves, pinecones and twigs.
- \Rightarrow Glue
- ⇒ Colored paper
- \Rightarrow Tape
- \Rightarrow Rope or twine
- ⇒ Marker or crayon

Take a marker and write one letter on each piece of paper to spell "Give Thanks" or any phrase that you choose. Take a nature object and glue it on the bottom of each letter. Once the glue dries, punch holes in your paper and weave the rope through, making a sign to hang in a doorway or over the Thanksgiving table.



Marshmallow Sweet Potatoes

Try this recipe from FamilyFun.com!
Warning—kids will try to sneak marshmallows when you're not looking!!!

3 large sweet potatoes (cooked) or 1 can (29 oz.) of sweet potatoes 1 egg 1/3 cup sugar ½ tsp. cinnamon

1 tsp. vanilla extract

2 cups mini marshmallows

Heat the oven to 350 degrees. Combine the sweet potatoes, eggs, sugar, cinnamon, and vanilla extract in a bowl and mix with an electric mixer on medium speed for 2 to 3 minutes. Empty the mixture into a 2-quart ungreased baking dish. Bake uncovered for 25 minutes. Top with the marshmallows and bake for an additional 5 minutes. Recipe will serve 4 to 6 people.

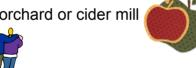
Calories	356.0	Sodium	101.1 mg
Cholesterol	206.6 mg	Potassium	389.0 mg
Total Carbohydrate	75.5 g	Protein	7.8 g

Fall is Finally Here!!!

he cooler weather and changing colors of autumn is the perfect time to get outside with the kids for some fun seasonal activities.

Fall activities for the entire family include:

- ⇒ Apple picking at an apple orchard or cider mill
 - Taking a family walk



- ⇒ Raking fall leaves and creating piles to jump on
- ⇒ Creating an autumn wreath from leaves, nuts, twigs and pinecones



Kentucky is a beautiful state. Get out there and enjoy it!

UNIVERSITY
OF KENTUCKY
Health Education
through
Extension Leadership



Disabilities accommodated with prior notification

Educational programs of Kentucky Cooperative Extension serve all people regardless of race, color, age, sex, religion, disability, or national origin.

UNIVERSITY OF KENTUCKY, KENTUCKY STATE UNIVERSITY, U.S. DEPARTMENT OF AGRICULTURE, AND KENTUCKY COUNTIES, COOPERATING

The November 2008 Youth Health Bulletin prepared by:

Travonia Brown-Hughes, Ph.D., MCH Postdoctoral Fellow HEEL Program University of Kentucky

Julie Sutter, M.A. HEEL Program University of Kentucky

Paige Blackburn Graphic Artist HEEL Program University of Kentucky

Sources:

http:// crafts.kaboose.com

http:// www.apr

www.apples4thetea cher.com

http://

www.familyfun.com