OHIO COUNTY

Family & Consumer Sciences



BUILDING STRONG FAMILIES FOR KENTUCKY 2011



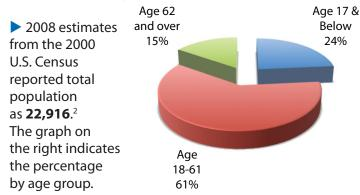
OUR FOCUS

► Family and Consumer Sciences Extension is committed to improving the quality of life for individuals and families in Ohio County resulting in strong families for Kentucky. Educational programs focus on:

Making Beneficial Lifestyle Choices
Nurturing Families
Embracing Life as You Age
Securing Financial Stability
Promoting Healthy Homes and Communities
Accessing Nutritious Food
Empowering Community Leaders

OUR PEOPLE


Figure 1. Population by Age Group² (n=22,916)



SPOTLIGHT ON...

MAKING BENEFICIAL LIFESTYLE CHOICES

hildhood obesity is a significant, yet preventable problem in Kentucky. In order to address community concerns, Ohio County Extension provided the Literacy, Eating, and Activity for Preschool (LEAP) curriculum in order to expose children to healthy eating and nutrition habits early in life. Participants included 763 children. As a result of their involvement in the learning activities, 118 children were able to demonstrate proper hand washing, 763 children sampled a variety of foods which included fruits and vegetables, and 763 children increased their level of physical activity.¹





OUR COMMUNITY

Unemployment rates are a key economic indicator. In July 2010, the rate of unemployment in Ohio County was 9.3%.6

Mortgage and bank card delinquency rates and foreclosure filings are important financial indicators of community well-being. In Ohio County, 2.2% of mortgages are 90-days delinquent and 1.6% of bank cards

As a result of participation in Ohio County Extension programs:1

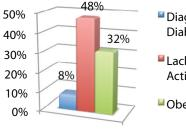
- 293 people were involved in addressing issues of their community.
- 200 people increased their knowledge of governmental process.
- 288 people were prepared to enter the work force.
- Ohio County Extension is involved in **44** community coalitions.

are 60-days delinquent.⁷ In a one-year period (August 2009) through August 2010), 68 foreclosures were filed.5

Access to health insurance is another important factor contributing to family well-being. In Ohio County, 14% of the people under age 65 are uninsured.8

OUR HEALTH

The health of our people contributes to quality of life. The chart below illustrates health risks of adults in Ohio County. Figure 2. Health Risks.8



- Diagnosed with Diabetes
- Lack of Physical Activity
- Obese

As a result of participation in Ohio County Extension programs:1

- 2,250 people increased knowledge of practices to maintain health and well-being.
- 2,000 people increased knowledge of safe practices to store, handle, and prepare food.
- 350 people developed skills to access affordable food.

OUR FAMILIES

- Using data from the 2000 U.S. Census, Ohio County families can be described as follows:²
- 6,587 families reside in the county.
- 919 families (13.9%) live below poverty level.
- Median family income is \$34,970.
- 213 grandparents are responsible for the care of their grandchildren.



According to the Kentucky Cabinet for Health and Family Services, **1,776** people in Ohio County receive supplemental nutrition assistance. The average family benefit is **\$244.78** per month.3

In the county, **93** children live in out-of-home care. There were **106**

child victims of substantiated abuse.4 There were 99 incidents of adult abuse.5

As a result of participation in Ohio County Extension programs:1

- 1,250 adults and youth improved their ability to make informed and effective decisions.
- 168 people increased their knowledge and skills related to parenting and personal relationships.
- 1,600 adults and youth improved practical living skills.

SOURCES

- ¹ Kentucky Cooperative Extension Service, Impact Reporting, FY2010.
- ² U.S. Bureau of the Census, Census 2000. 2008 Estimates.
- ³ Kentucky Cabinet for Health and Family Services, Data Book, December 2008.
- ⁴ Annie E. Casey Foundation, Kentucky KIDS COUNT, 2009.
- ⁵ Kentucky Administrative Office of the Courts, September, 2010
- ⁶ Kentucky Office of Employment and Training, Kentucky Labor Force Estimates, July 2010.
- ⁷ TransUnion LLC., Trend Data, Quarter 1 2010.
- ⁸ Kentucky Institute of Medicine, The Health of Kentucky: A County Assessment, 2007.