METCALFE COUNTY

Lynn Blankenship, County Extension Agent, Family & Consumer Sciences



BUILDING STRONG FAMILIES FOR KENTUCKY 2011



OUR FOCUS

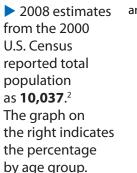
► Family and Consumer Sciences Extension is committed to improving the quality of life for individuals and families in Metcalfe County resulting in strong families for Kentucky. Educational programs focus on:

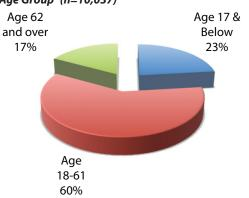
Making Beneficial Lifestyle Choices
Nurturing Families
Embracing Life as You Age
Securing Financial Stability
Promoting Healthy Homes and Communities
Accessing Nutritious Food
Empowering Community Leaders

Family and Consumer Sciences Extension made **7,473** contacts with Metcalfe County families during 2009-2010.¹

OUR PEOPLE

Figure 1. Population by Age Group² (n=10,037)






SPOTLIGHT ON...

ACCESSING NUTRITIOUS FOOD

n a new initiative, Metcalfe County Extension partnered with the Bowling Community Park Homeless Shelter to ensure that migrant residents receive ongoing Supplemental Nutrition Assistance Program Education (SNAP–Ed) services during their stay. Qualified families meet with the SNAP-Ed Assistant for nutrition education sessions to learn healthful food choices on a budget. Several of the shelter families could not access fresh foods, particularly fruits, vegetables, and dairy products for a healthy diet. To address this concern the local American

Legion and the Edmonton Masonic Lodge donors privately fund a stipend of \$50 for families in need to purchase fresh produce and dairy products under the direction of the SNAP-Ed Assistant.1





OUR COMMUNITY

► Unemployment rates are a key economic indicator. In July 2010, the rate of unemployment in Metcalfe County was **15.3%**.6

Mortgage and bank card delinquency rates and foreclosure filings are important financial indicators of community well-being. In Metcalfe County, **1.6%** of mortgages are 90-days delinquent and **0.3%** of bank cards are 60-days delin-

As a result of participation in Metcalfe County Extension programs:

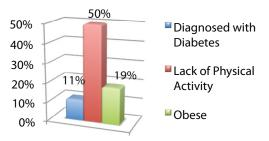
- 138 people were involved in addressing issues of their community.
- 48 people increased their knowledge of governmental process.
- 165 people expanded their knowledge of economic development.
- Metcalfe County Extension is involved in 12 community coalitions.

quent.⁷ In a one-year period (August 2009 through August 2010), **4** foreclosures were filed.⁵

Access to health insurance is another important factor contributing to family well-being. In Metcalfe County, **19%** of the people under age 65 are uninsured.8

OUR HEALTH

► The health of our people contributes to quality of life. The chart below illustrates health risks of adults in Metcalfe County. *Figure 2. Health Risks.*⁸



As a result of participation in Metcalfe County Extension programs:¹

- 273 people increased knowledge of practices to maintain health and well-being.
- **169** people increased knowledge of safe practices to store, handle, and prepare food.
- 142 people developed skills to access affordable food.

OUR FAMILIES

- ▶ Using data from the 2000 U.S. Census, Metcalfe County families can be described as follows:²
- 2,883 families reside in the county.
- 549 families (18.8%) live below poverty level.
- Median family income is \$29,178.
- **96** grandparents are responsible for the care of their grandchildren.



According to the Kentucky Cabinet for Health and Family Services, **857** people in Metcalfe County receive supplemental nutrition assistance. The average family benefit is **\$234.81** per month.³

In the county, **15** children live in out-of-home care. There were **49**

child victims of substantiated abuse.⁴ There were **45** incidents of adult abuse.⁵

As a result of participation in Metcalfe County Extension programs:¹

- 1,520 adults and youth improved their ability to make informed and effective decisions.
- 166 people adopted money management practices to reduce debt and/or increase savings.
- 1,611 adults and youth improved practical living skills.

SOURCES

- ¹ Kentucky Cooperative Extension Service, Impact Reporting, FY2010.
- $^{\rm 2}$ U.S. Bureau of the Census, Census 2000. 2008 Estimates.
- ³ Kentucky Cabinet for Health and Family Services, Data Book, December 2008.
- ⁴ Annie E. Casey Foundation, Kentucky KIDS COUNT, 2009.
- ⁵ Kentucky Administrative Office of the Courts, September, 2010
- ⁶ Kentucky Office of Employment and Training, Kentucky Labor Force Estimates, July 2010.
- ⁷ TransUnion LLC., Trend Data, Quarter 1 2010.
- $^{\rm 8}$ Kentucky Institute of Medicine, The Health of Kentucky: A County Assessment, 2007.