MERCER COUNTY

Luci Hockersmith, County Extension Agent, Family & Consumer Sciences



BUILDING STRONG FAMILIES FOR KENTUCKY 2011



OUR FOCUS

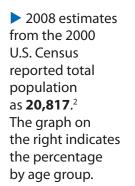
► Family and Consumer Sciences Extension is committed to improving the quality of life for individuals and families in Mercer County resulting in strong families for Kentucky. Educational programs focus on:

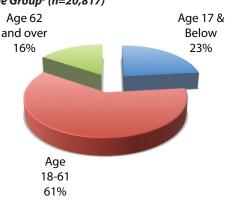
Making Beneficial Lifestyle Choices
Nurturing Families
Embracing Life as You Age
Securing Financial Stability
Promoting Healthy Homes and Communities
Accessing Nutritious Food
Empowering Community Leaders

Family and Consumer Sciences Extension made **8,145** contacts with Mercer County families during 2009-2010.¹

OUR PEOPLE

Figure 1. Population by Age Group² (n=20,817)





SPOTLIGHT ON...

EMPOWERING COMMUNITY LEADERS

n the fourth year of the merger between Mercer County and Harrodsburg Independent Schools, community healing is still ongoing. In a special event with over 350 attendees, local youth called attention to that with a specially selected poetry reading from Maya Angelou's work and a performance by the Titan Steppers. The community was challenged to see beyond skin color and to shift the focus to service of others. More than forty "bags of love" were constructed as part of the Martin Luther King Day community service project through the efforts

of Cooperative Extension Master Clothing Volunteers. These donated personal-care items will support 20 children removed from their homes through the Division for Protection and Permanency, enough for one year.1





OUR COMMUNITY

► Unemployment rates are a key economic indicator. In July 2010, the rate of unemployment in Mercer County was 11.3%.6

Mortgage and bank card delinquency rates and foreclosure filings are important financial indicators of community well-being. In Mercer County, 2.7% of mortgages are 90-days delinquent and 1.6% of bank cards

As a result of participation in Mercer County Extension programs:

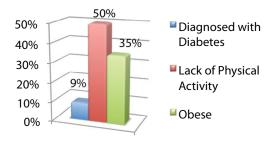
- 175 people were involved in addressing issues of their community.
- 89 people expanded their knowledge of economic development.
- **307** people were prepared to enter the work force.
- Mercer County Extension is involved in 28 community coalitions.

are 60-days delinquent.⁷ In a one-year period (August 2009 through August 2010), **157** foreclosures were filed.⁵

Access to health insurance is another important factor contributing to family well-being. In Mercer County, **13**% of the people under age 65 are uninsured.⁸

OUR HEALTH

➤ The health of our people contributes to quality of life. The chart below illustrates health risks of adults in Mercer County. *Figure 2. Health Risks.*⁸



As a result of participation in Mercer County Extension programs:¹

- **544** people increased knowledge of practices to maintain health and well-being.
- **386** people increased knowledge of safe practices to store, handle, and prepare food.
- **780** people increased their use of radon testers, smoke detectors, fire extinguishers, and other devices to ensure personal safety.

OUR FAMILIES

- ► Using data from the 2000 U.S. Census, Mercer County families can be described as follows:²
- 6,039 families reside in the county.
- 609 families (10%) live below poverty level.
- Median family income is \$43,121.
- **163** grandparents are responsible for the care of their grandchildren.



According to the Kentucky Cabinet for Health and Family Services, **1,312** people in Mercer County receive supplemental nutrition assistance. The average family benefit is **\$248.14** per month.³

In the county, **40** children live in out-of-home care. There were **54**

child victims of substantiated abuse.⁴ There were **59** incidents of adult abuse.⁵

As a result of participation in Mercer County Extension programs:¹

- 1,244 adults and youth improved their ability to make informed and effective decisions.
- 322 people adopted money management practices to reduce debt and/or increase savings.
- 195 adults and youth improved practical living skills.

SOURCES

- ¹ Kentucky Cooperative Extension Service, Impact Reporting, FY2010.
- $^{\rm 2}$ U.S. Bureau of the Census, Census 2000. 2008 Estimates.
- ³ Kentucky Cabinet for Health and Family Services, Data Book, December 2008.
- ⁴ Annie E. Casey Foundation, Kentucky KIDS COUNT, 2009.
- ⁵ Kentucky Administrative Office of the Courts, September, 2010
- ⁶ Kentucky Office of Employment and Training, Kentucky Labor Force Estimates, July 2010.
- ⁷ TransUnion LLC., Trend Data, Quarter 1 2010.
- $^{\rm 8}$ Kentucky Institute of Medicine, The Health of Kentucky: A County Assessment, 2007.