### **MAGOFFIN COUNTY**

**Brooke Jenkins**, County Extension Agent, Family & Consumer Sciences



# BUILDING STRONG FAMILIES FOR KENTUCKY 2011



### **OUR FOCUS**


➤ Family and Consumer Sciences Extension is committed to improving the quality of life for individuals and families in Magoffin County resulting in strong families for Kentucky. Educational programs focus on:

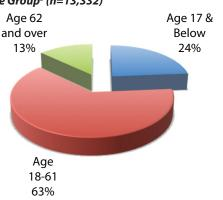
Making Beneficial Lifestyle Choices
Nurturing Families
Embracing Life as You Age
Securing Financial Stability
Promoting Healthy Homes and Communities
Accessing Nutritious Food
Empowering Community Leaders

Family and Consumer Sciences Extension made **16,025** contacts with Magoffin County families during 2009-2010.<sup>1</sup>

### **OUR PEOPLE**

Figure 1. Population by Age Group<sup>2</sup> (n=13,332)






### **SPOTLIGHT ON...**

## PROMOTING HEALTHY HOMES AND COMMUNITIES

ue to high mortality rates, Magoffin County has a goal to increase breast and cervical cancer screening. Community partners with the Extension Service coordinate a variety of cancer programs throughout the year, with the culminating event being the Pink Ribbon Ladies Luncheon. The luncheon is a community effort, with media coverage, survivors, health professionals, the Health Department, Kentucky cancer program, and Extension Service. One hundred percent of participants indicated that as a result of the Pink Ribbon Luncheon, they learned that early detection of breast and cervi-

cal cancer is the best way to protect their health. Of those participants without a current mammogram, 75% followed-up with their family physician by scheduling a screening.<sup>1</sup>





#### **OUR COMMUNITY**

► Unemployment rates are a key economic indicator. In July 2010, the rate of unemployment in Magoffin County was **18.3%**.6

Mortgage and bank card delinquency rates and foreclosure filings are important financial indicators of community well-being. In Magoffin County, **2.2%** of mortgages are 90-days delinquent

### As a result of participation in Magoffin County Extension programs:<sup>1</sup>

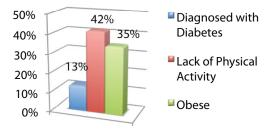
- 300 people were involved in addressing issues of their community.
- 10 people increased their knowledge of governmental process.
- Magoffin County Extension is involved in 15 community coalitions.

and 2.6% of bank cards are 60-days delinquent.7

Access to health insurance is another important factor contributing to family well-being. In Magoffin County, **21%** of the people under age 65 are uninsured.8

### **OUR HEALTH**

➤ The health of our people contributes to quality of life. The chart below illustrates health risks of adults in Magoffin County. *Figure 2. Health Risks.*\*



### As a result of participation in Magoffin County Extension programs:<sup>1</sup>

- **3,000** people increased knowledge of practices to maintain health and well-being.
- **2,018** people used safe practices to store, handle, and prepare food.
- **550** people increased their use of radon testers, smoke detectors, fire extinguishers, and other devices to ensure personal safety.

#### **OUR FAMILIES**

- ▶ Using data from the 2000 U.S. Census, Magoffin County families can be described as follows:²
- 3,857 families reside in the county.
- 1,210 families (31.2%) live below poverty level.
- Median family income is \$24,031.
- **135** grandparents are responsible for the care of their grandchildren.



According to the Kentucky Cabinet for Health and Family Services, **2,206** people in Magoffin County receive supplemental nutrition assistance. The average family benefit is **\$220.77** per month.<sup>3</sup>

In the county, **69** children live in out-of-home care. There were **123** 

child victims of substantiated abuse.<sup>4</sup> There were **48** incidents of adult abuse.<sup>5</sup>

### As a result of participation in Magoffin County Extension programs:<sup>1</sup>

- 152 adults and youth improved their ability to make informed and effective decisions
- 210 people adopted money management practices to reduce debt and/or increase savings.
- **408** adults and youth improved practical living skills.

#### SOURCES

- <sup>1</sup> Kentucky Cooperative Extension Service, Impact Reporting, FY2010.
- $^{\rm 2}$  U.S. Bureau of the Census, Census 2000. 2008 Estimates.
- <sup>3</sup> Kentucky Cabinet for Health and Family Services, Data Book, December 2008.
- <sup>4</sup> Annie E. Casey Foundation, Kentucky KIDS COUNT, 2009.
- <sup>5</sup> Kentucky Administrative Office of the Courts, September, 2010
- <sup>6</sup> Kentucky Office of Employment and Training, Kentucky Labor Force Estimates, July 2010.
- <sup>7</sup> TransUnion LLC., Trend Data, Quarter 1 2010.
- <sup>8</sup> Kentucky Institute of Medicine, The Health of Kentucky: A County Assessment, 2007.