

# **LAWRENCE COUNTY**

Stephanie Derifield, County Extension Agent, Family & Consumer Sciences

# **BUILDING STRONG FAMILIES** FOR KENTUCKY 2011



# OUR FOCUS

Family and Consumer Sciences Extension is committed to improving the quality of life for individuals and families in Lawrence County resulting in strong families for Kentucky. Educational programs focus on:

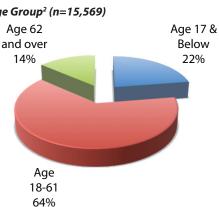
#### Making Beneficial Lifestyle Choices Nurturing Families Embracing Life as You Age Securing Financial Stability Promoting Healthy Homes and Communities Accessing Nutritious Food Empowering Community Leaders

Family and Consumer Sciences Extension made **5,709** contacts with Lawrence County families during 2009-2010.<sup>1</sup>

# OUR PEOPLE

Figure 1. Population by Age Group<sup>2</sup> (n=15,569)

2008 estimates from the 2000 U.S. Census reported total population as 15,569.<sup>2</sup> The graph on the right indicates the percentage by age group.




### SPOTLIGHT ON...

# PROMOTING HEALTHY HOMES AND COMMUNITIES

B ased on the county's socio-economic status and high rate of smoking, Lawrence County was selected to participate in a smoking cessation research project conducted by the University of KY College of Nursing and Health Education through Extension Leadership. With help from County FCS and Health Department agents, this project explored ways to reach rural smokers and motivate them to quit. Nine themes emerged from group discussions with the rural smokers and the themes were illustrated in a quilt that reflects the smokers' personal

struggles. Made by the local quilt quild, the quilt is used as an awareness and intervention tool for tobacco cessation education and has traveled to various places to share its messages about the struggles of quitting.1





#### OUR COMMUNITY

Unemployment rates are a key economic indicator. In July 2010, the rate of unemployment in Lawrence County was **12.4%**.<sup>6</sup>

Mortgage and bank card delinquency rates and foreclosure filings are important financial indicators of community well-being. In Lawrence County, **1.3%** of mortgages are 90-days delinquent

#### As a result of participation in Lawrence County Extension programs:<sup>1</sup>

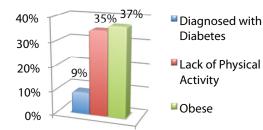
- 87 people were involved in addressing issues of their community.
- **18** people expanded their knowledge of economic development.
- Lawrence County Extension is involved in **10** community coalitions.

and **2.8%** of bank cards are 60-days delinquent.<sup>7</sup> In a one-year period (August 2009 through August 2010), **44** foreclosures were filed.<sup>5</sup>

Access to health insurance is another important factor contributing to family well-being. In Lawrence County, **16%** of the people under age 65 are uninsured.<sup>8</sup>

## OUR HEALTH

The health of our people contributes to quality of life. The chart below illustrates health risks of adults in Lawrence County. *Figure 2. Health Risks.*<sup>8</sup>



#### As a result of participation in Lawrence County Extension programs:<sup>1</sup>

- **1,096** people increased knowledge of practices to maintain health and well-being.
- **429** people used safe practices to store, handle, and prepare food.
- **1,255** people increased their use of radon testers, smoke detectors, fire extinguishers, and other devices to ensure personal safety.

#### OUR FAMILIES

- ► Using data from the 2000 U.S. Census, Lawrence County families can be described as follows:<sup>2</sup>
- 4,478 families reside in the county.
- 1,135 families (25.3%) live below poverty level.
- Median family income is **\$26,113**.
- **172** grandparents are responsible for the care of their grandchildren.



According to the Kentucky Cabinet for Health and Family Services, **2,055** people in Lawrence County receive supplemental nutrition assistance. The average family benefit is **\$228.30** per month.<sup>3</sup>

In the county, **48** children live in out-of-home care. There were **124** 

child victims of substantiated abuse.<sup>4</sup> There were **49** incidents of adult abuse.<sup>5</sup>

#### As a result of participation in Lawrence County Extension programs:<sup>1</sup>

- **741** adults and youth improved their ability to make informed and effective decisions.
- **91** people increased their knowledge and skills related to parenting and personal relationships.
- **1,050** adults and youth improved practical living skills.

#### SOURCES

- <sup>1</sup> Kentucky Cooperative Extension Service, Impact Reporting, FY2010.
- <sup>2</sup> U.S. Bureau of the Census, Census 2000. 2008 Estimates.
- $^{\scriptscriptstyle 3}$  Kentucky Cabinet for Health and Family Services, Data Book, December 2008.
- <sup>4</sup> Annie E. Casey Foundation, Kentucky KIDS COUNT, 2009.
- <sup>5</sup> Kentucky Administrative Office of the Courts, September, 2010
- <sup>6</sup> Kentucky Office of Employment and Training, Kentucky Labor Force Estimates, July 2010.
  <sup>7</sup> TransUnion LLC., Trend Data, Quarter 1 2010.
- <sup>8</sup> Kentucky Institute of Medicine, The Health of Kentucky: A County Assessment, 2007.