GALLATIN COUNTY

Rosie Allen, County Extension Agent, Family & Consumer Sciences



BUILDING STRONG FAMILIES FOR KENTUCKY 2011



OUR FOCUS


➤ Family and Consumer Sciences Extension is committed to improving the quality of life for individuals and families in Gallatin County resulting in strong families for Kentucky. Educational programs focus on:

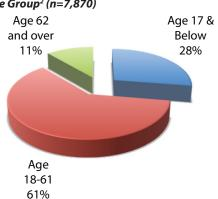
Making Beneficial Lifestyle Choices
Nurturing Families
Embracing Life as You Age
Securing Financial Stability
Promoting Healthy Homes and Communities
Accessing Nutritious Food
Empowering Community Leaders

Family and Consumer Sciences Extension made **31,387** contacts with Gallatin County families during 2009-2010.¹

OUR PEOPLE

Figure 1. Population by Age Group² (n=7,870)






SPOTLIGHT ON...

MAKING BENEFICIAL LIFESTYLE CHOICES

n Gallatin County, 32 participants joined three nine-week sessions of "Weight: The Reality Series," which served teachers, school staff, and community members. The program emphasized self-designed lifestyle changes, with a physical fitness component, educational session, weigh- in, and healthy food preparation demonstration and tasting. Twenty-four people completed the series with an average loss of 5.8 pounds each. Using an eight-week written follow-up survey, participants reported changes such as: "My feet don't hurt as much" and "I don't get out of breath going up steps now." According to Kentucky

Rural Health Works Program, participants in weight-reduction programs reduce the financial burden to the local economy. In this series, participants decreased total health expenditures by \$26,448.1





OUR COMMUNITY

► Unemployment rates are a key economic indicator. In July 2010, the rate of unemployment in Gallatin County was 9.8%.6

Mortgage and bank card delinquency rates and foreclosure filings are important financial indicators of community well-being. In Gallatin County, **2.8%** of mortgages are 90-days delinquent and **2.3%** of bank cards

As a result of participation in Gallatin County Extension programs:¹

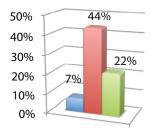
- 80 people were involved in addressing issues of the community.
- **50** people were prepared to enter the work force.
- 40 people expanded their knowledge of economic development.
- Gallatin County Extension is involved in 18 community coalitions.

are 60-days delinquent.⁷ In a one-year period (August 2009 through August 2010), **113** foreclosures were filed.⁵

Access to health insurance is another important factor contributing to family well-being. In Gallatin County, **14%** of the people under age 65 are uninsured.⁸

OUR HEALTH

➤ The health of our people contributes to quality of life. The chart below illustrates health risks of adults in Gallatin County. *Figure 2. Health Risks.*⁸



- Diagnosed with Diabetes
- Lack of Physical Activity
- ■Obese

As a result of participation in Gallatin County Extension programs:¹

- **600** increased knowledge or practices to maintain health and well-being.
- **600** people increased knowledge of safe practices to store, handle and prepare food.
- 150 people made lifestyle changes to improve health.

OUR FAMILIES

- ▶ Using data from the 2000 U.S. Census, Gallatin County families can be described as follows:²
- 2,136 families reside in the county.
- 249 families (11.6%) live below poverty level.
- Median family income is \$41,136.
- **48** grandparents are responsible for the care of their grandchildren.



According to the Kentucky Cabinet for Health and Family Services, **578** people in Gallatin County receive supplemental nutrition assistance. The average family benefit is **\$278.72** per month.³

In the county, 4 children live in out-of-home care. There were 45

child victims of substantiated abuse.⁴ There were **41** incidents of adult abuse.⁵

As a result of participation in Gallatin County Extension programs:¹

- 76 people adopted money management practices to reduce debt and/or increase savings.
- 121 people increased their knowledge and skills related to parenting and personal relationships.
- 135 adults and youth improved practical living skills.

SOURCES

- ¹ Kentucky Cooperative Extension Service, Impact Reporting, FY2010.
- $^{\rm 2}$ U.S. Bureau of the Census, Census 2000. 2008 Estimates.
- ³ Kentucky Cabinet for Health and Family Services, Data Book, December 2008.
- ⁴ Annie E. Casey Foundation, Kentucky KIDS COUNT, 2009.
- ⁵ Kentucky Administrative Office of the Courts, September. 2010
- ⁶ Kentucky Office of Employment and Training, Kentucky Labor Force Estimates, July 2010.
- $^{7}\,\mbox{TransUnion}$ LLC., Trend Data, Quarter 1 2010.
- ⁸ Kentucky Institute of Medicine, The Health of Kentucky: A County Assessment, 2007.