

SIMPSON COUNTY

Kathy Jump, County Extension Agent Family & Consumer Sciences



BUILDING STRONG FAMILIES FOR KENTUCKY

OUR FOCUS


► Family and Consumer Sciences Extension is committed to improving the quality of life for individuals and families in Simpson County resulting in strong families for Kentucky. Educational programs focus on:

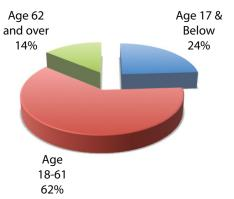
Making Beneficial Lifestyle Choices
Nurturing Families
Embracing Life as You Age
Securing Financial Stability
Promoting Healthy Homes and Communities
Accessing Nutritious Food
Empowering Community Leaders

Family and Consumer Sciences Extension made **10,491** contacts with Simpson County families during 2008-2009.¹

OUR PEOPLE

Figure 1. Population by Age Group² (n=16,405)





SPOTLIGHT ON...

MAKING BENEFICIAL LIFESTYLE CHOICES

rogramming to address the issues of declining health and the onset of chronic diseases, is a priority of the Simpson County Extension Council, the Homemakers Advisory Council, and the Family and Consumer Sciences Council. As a result, we presented "Weight, The Reality Series," a nineweek program that emphasizes behavior change, to 17 participants. At the conclusion, those participants had lost an average of five pounds each and reduced their waist circumference by 1.14 inches. A follow-up survey indicates participants are continuing to practice the behaviors they learned. Eighty-six percent have improved their diet, 71 percent have

maintained weight loss or continued to lose weight, 57 percent monitor their weight at least weekly and have made physical activity part of their routine, and 43 percent have improved their health.¹





OUR COMMUNITY

► Unemployment rates are a key economic indicator. In August 2009, the rate of unemployment in Simpson County was 12.3%.³

Mortgage and bank card delinquency rates and foreclosure filings are important financial indicators of community wellbeing. In Simpson

As a result of participation in Simpson County Extension programs:¹

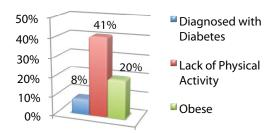
- 327 people were involved in addressing issues of their community.
- 45 people increased their knowledge of governmental process.
- 47 people expanded their knowledge of economic development.

County, **2.83%** of mortgages are 90-days delinquent and 60-day bank card delinquency rates have increased by **3.10%**.⁴ In a one-year period (October 2008 through October 2009), **1** foreclosures were filed.⁵

Access to health insurance is another important factor contributing to family well-being. In Simpson County, **12%** of the people under age 65 are uninsured.⁶

OUR HEALTH

► The health of our people contributes to quality of life. The chart below illustrates health risks of adults in Simpson County. *Figure 2. Health Risks.*⁶




As a result of participation in Simpson County Extension programs:¹

- 1,925 people increased knowledge of practices to maintain health and well-being.
- **108** people adopted money management practices to reduce debt and/or increase savings.
- 107 people developed skills to access affordable food.

OUR FAMILIES

- ► Using data from the 2000 U.S. Census, Simpson County families can be described as follows:²
- 4,637 families reside in the county.
- 396 families (8.5%) live below poverty level.
- Median family income is \$42,525.
- **166** grandparents are responsible for the care of their grandchildren.



According to the Kentucky Cabinet for Health and Family Services, 931 people in Simpson County receive food stamps. The average family food stamp benefit is \$227.46 per month.⁷

In the county, 27 children live in out-of-home care.8

In 2005, there were **82** incidents of adult abuse and **43** incidents of child abuse.⁹

As a result of participation in Simpson County Extension programs:¹

- 1,442 adults and youth improved their ability to make informed and effective decisions.
- 316 people adopted money management practices to reduce debt and/or increase savings.
- **100** people increased their knowledge and skills related to parenting and personal relationships.

SOURCES

- ¹ Kentucky Cooperative Extension Service, Impacting Reporting, FY2009.
- ² U.S. Bureau of the Census, Census 2000.
- $^{\rm 3}$ Kentucky Office of Employment and Training, Kentucky Labor Force Estimates, August 2009.
- ⁴TransUnion LLC., Trend Data, Quarter 1 2009.
- ⁵ Kentucky Administrative Office of the Courts, November, 2009.
- ⁶ Kentucky Institute of Medicine, The Health of Kentucky: A County Assessment, 2007.
- ⁷ Kentucky Cabinet for Health and Family Services, Data Book, June 2008.
- ⁸ Annie E. Casey Foundation, Kentucky KIDS COUNT, 2005.
- ⁹ Kentucky Department for Public Health, County Health Priorities, 2004.