

ROWAN COUNTY

Family & Consumer Sciences Extension



BUILDING STRONG FAMILIES FOR KENTUCKY

OUR FOCUS


► Family and Consumer Sciences Extension is committed to improving the quality of life for individuals and families in Rowan County resulting in strong families for Kentucky. Educational programs focus on:

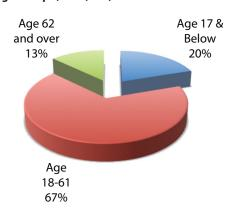
Making Beneficial Lifestyle Choices
Nurturing Families
Embracing Life as You Age
Securing Financial Stability
Promoting Healthy Homes and Communities
Accessing Nutritious Food
Empowering Community Leaders

Family and Consumer Sciences Extension made **11,697** contacts with Rowan County families during 2008-2009.

OUR PEOPLE

Figure 1. Population by Age Group² (n=22,094)





SPOTLIGHT ON...

MAKING BENEFICIAL LIFESTYLE CHOICES

tatistics show that two-thirds of Kentuckians are overweight or obese. To address the issue in Rowan County, the Family and Consumer Sciences agent presented "Be a Loser" weight-control class twice this year. Each of the six-week classes encouraged clients to begin weight loss, learn how to eat healthier and incorporate more physical activity into their lifestyles. Evaluations showed: 56 percent reported tracking food intake in a notebook provided by the agent; 67 percent reported correcting bad eating habits; 80 percent reported using better portion

control; 81 percent increased intake of fruits and vegetables; and 53 percent tried at least one of the healthy recipes provided. Total weight loss for the 46 participants was 73 pounds, an average of four pounds per person over the six weeks.1





OUR COMMUNITY

► Unemployment rates are a key economic indicator. In August 2009, the rate of unemployment in Rowan County was 9.5%.³

Mortgage and bank card delinquency rates and foreclosure filings are important financial indicators of community wellbeing. In Rowan County, **3.68%** of

As a result of participation in Rowan County Extension programs:¹

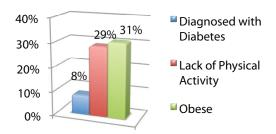
- 59 people were involved in addressing issues of their community.
- 42 people increased their knowledge of governmental process.
- 25 people expanded their knowledge of economic development.

mortgages are 90-days delinquent and 60-day bank card delinquency rates have increased by **2.81%**. In a one-year period (October 2008 through October 2009), **48** foreclosures were filed.⁵

Access to health insurance is another important factor contributing to family well-being. In Rowan County, **16%** of the people under age 65 are uninsured.⁶

OUR HEALTH

► The health of our people contributes to quality of life. The chart below illustrates health risks of adults in Rowan County. Figure 2. Health Risks.⁶




As a result of participation in Rowan County Extension programs:¹

- **310** people increased knowledge of practices to maintain health and well-being.
- **2,300** people increase knowledge of safe practices to store, handle, and prepare food.
- **150** people implemented practices to maintain health and well-being.

OUR FAMILIES

- ► Using data from the 2000 U.S. Census, Rowan County families can be described as follows:²
- 5,216 families reside in the county.
- 838 families (15.9%) live below poverty level.
- Median family income is \$34,338.
- 115 grandparents are responsible for the care of their grandchildren.



According to the Kentucky Cabinet for Health and Family Services, **1,896** people in Rowan County receive food stamps. The average family food stamp benefit is **\$198.60** per month.⁷

In the county, **79** children live in out-of-home care.⁸

In 2005, there were **51** incidents of adult abuse and **78** incidents of child abuse.⁹

As a result of participation in Rowan County Extension programs:¹

- 440 adults and youth improved their ability to make informed and effective decisions.
- 240 people adopted money management practices to reduce debt and/or increase savings.
- **15** people increased their knowledge and skills related to parenting and personal relationships.

SOURCES

- ¹ Kentucky Cooperative Extension Service, Impacting Reporting, FY2009.
- ² U.S. Bureau of the Census, Census 2000.
- $^{\rm 3}$ Kentucky Office of Employment and Training, Kentucky Labor Force Estimates, August 2009.
- ⁴TransUnion LLC., Trend Data, Quarter 1 2009.
- ⁵ Kentucky Administrative Office of the Courts, November, 2009.
- ⁶ Kentucky Institute of Medicine, The Health of Kentucky: A County Assessment, 2007.
- ⁷ Kentucky Cabinet for Health and Family Services, Data Book, June 2008.
- $^{\rm 8}$ Annie E. Casey Foundation, Kentucky KIDS COUNT, 2005.
- ⁹ Kentucky Department for Public Health, County Health Priorities, 2004.