

NELSON COUNTY Brandi Cope, County Extension Agent *Family & Consumer Sciences*



BUILDING STRONG FAMILIES FOR KENTUCKY

OUR FOCUS

► Family and Consumer Sciences Extension is committed to improving the quality of life for individuals and families in Nelson County resulting in strong families for Kentucky. Educational programs focus on:

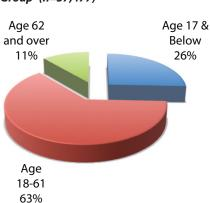
Making Beneficial Lifestyle Choices Nurturing Families Embracing Life as You Age Securing Financial Stability Promoting Healthy Homes and Communities Accessing Nutritious Food Empowering Community Leaders

Family and Consumer Sciences Extension made **10,937** contacts with Nelson County families during 2008-2009.¹

OUR PEOPLE

Figure 1. Population by Age Group² (n=37,477)

 2008 estimates from the 2000
 U.S. Census reported total population as
 37,477.² The graph on the right indicates the percentage by age group.



SPOTLIGHT ON...

ACCESSING NUTRITIOUS FOOD

Cooking school was offered by the Nelson County Family and Consumer Sciences agent to help at-risk youth who participate at the local Communicare Impact program learn basic kitchen skills. A total of 35 young people ranging in ages from 8 to 15 were divided into two classes. Each class completed a two-hour lesson for eight months that focused on using kitchen tools, measuring ingredients, reading labels, reading and following recipes, and preparing healthy foods and snacks. Food safety, including proper hand washing, was also emphasized. Eighty-five percent of participants reported they took the practices learned in cooking class home and were doing them in their own kitchens.¹





OUR COMMUNITY

Unemployment rates are a key economic indicator. In August 2009, the rate of unemployment in Nelson County was 11.3%.³

Mortgage and bank card delinquency rates and foreclosure filings are important financial indicators of community wellbeing. In Nelson

As a result of participation in Nelson County Extension programs:¹

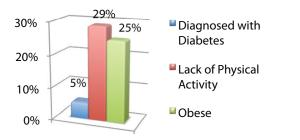
- **185** people were involved in addressing issues of their community.
- **50** people increased their knowledge of governmental process.
- **62** people expanded their knowledge of economic development.

County, **2.92%** of mortgages are 90-days delinquent and 60-day bank card delinquency rates have increased by **1.37%**.⁴ In a one-year period (October 2008 through October 2009), **186** foreclosures were filed.⁵

Access to health insurance is another important factor contributing to family well-being. In Nelson County, **10%** of the people under age 65 are uninsured.⁶

OUR HEALTH

► The health of our people contributes to quality of life. The chart below illustrates health risks of adults in Nelson County. *Figure 2. Health Risks.*⁶




As a result of participation in Nelson County Extension programs:¹

- **125** people increased knowledge of practices to maintain health and well-being.
- **260** people developed skills to access affordable food.
- **345** people implemented practices to maintain health and well-being.

OUR FAMILIES

- ► Using data from the 2000 U.S. Census, Nelson County families can be described as follows:²
- 10,267 families reside in the county.
- 1,034 families (10%) live below poverty level.
- Median family income is **\$44,600**.
- **363** grandparents are responsible for the care of their grandchildren.



According to the Kentucky Cabinet for Health and Family Services, **2,178** people in Nelson County receive food stamps. The average family food stamp benefit is **\$222.42** per month.⁷

In the county, **73** children live in out-of-home care.⁸

In 2005, there were **122** incidents of adult abuse and **98** incidents of child abuse.⁹

As a result of participation in Nelson County Extension programs:¹

- **484** adults and youth improved their ability to make informed and effective decisions.
- **80** people adopted money management practices to reduce debt and/or increase savings.
- **30** adult or child care providers increased their knowledge and skills related to age appropriate care.

SOURCES

- ¹ Kentucky Cooperative Extension Service, Impacting Reporting, FY2009.
- 2 U.S. Bureau of the Census, Census 2000. 3 Kentucky Office of Employment and Training, Kentucky Labor Force Estimates,
- August 2009. ⁴ TransUnion LLC., Trend Data, Quarter 1 2009.
- ⁵ Kentucky Administrative Office of the Courts, November, 2009.
- ⁶ Kentucky Institute of Medicine, The Health of Kentucky: A County Assessment, 2007.
- ⁷ Kentucky Cabinet for Health and Family Services, Data Book, June 2008.
- ⁸ Annie E. Casey Foundation, Kentucky KIDS COUNT, 2005.
 ⁹ Kentucky Department for Public Health, County Health Priorities, 2004.