

MADISON COUNTY

Gina Noe, County Extension Agent Family & Consumer Sciences



BUILDING STRONG FAMILIES FOR KENTUCKY

OUR FOCUS


► Family and Consumer Sciences Extension is committed to improving the quality of life for individuals and families in Madison County resulting in strong families for Kentucky. Educational programs focus on:

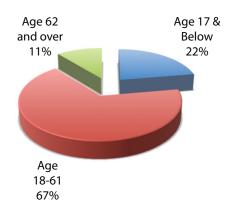
Making Beneficial Lifestyle Choices
Nurturing Families
Embracing Life as You Age
Securing Financial Stability
Promoting Healthy Homes and Communities
Accessing Nutritious Food
Empowering Community Leaders

Family and Consumer Sciences Extension made **64,290** contacts with Madison County families during 2008-2009.¹

OUR PEOPLE

Figure 1. Population by Age Group² (n=70,872)





SPOTLIGHT ON...

EMBRACING LIFE AS YOU AGE

adison County Extension was one of several community organizations that joined forces to address the need for women's health education in the county. We took the lead role in sponsoring "Hot Women and Health, Information for Premenopausal Women and Beyond." Four "lunch and learn" programs were presented to the 20-35 women who attended each session. Participants who completed evaluations said they had an increased awareness of and confidence in recognizing the risks and symptoms of conditions and diseases discussed. They also said they were more cognizant of available screenings and planned to make healthier choices,

including getting check-ups and screenings to lower their risks and improve the probability of early detection. And they planned to encourage others to do the same.¹





OUR COMMUNITY

► Unemployment rates are a key economic indicator. In August 2009, the rate of unemployment in Madison County was 9.6%.³

Mortgage and bank card delinquency rates and foreclosure filings are important financial indicators of community wellbeing. In Madison

As a result of participation in Madison County Extension programs:¹

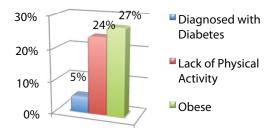
- 635 people were involved in addressing issues of their community.
- **412** people were prepared to enter the work force.
- 1,235 people expanded their knowledge of economic development.

County, **2.64%** of mortgages are 90-days delinquent and 60-day bank card delinquency rates have increased by **1.63%**.⁴ In a one-year period (October 2008 through October 2009), **249** foreclosures were filed.⁵

Access to health insurance is another important factor contributing to family well-being. In Madison County, **13%** of the people under age 65 are uninsured.⁶

OUR HEALTH

► The health of our people contributes to quality of life. The chart below illustrates health risks of adults in Madison County. *Figure 2. Health Risks.*⁶




As a result of participation in Madison County Extension programs:¹

- **4,000** people increased knowledge of practices to maintain health and well-being.
- **2,300** people increase knowledge of safe practices to store, handle, and prepare food.
- **3,449** people increased their use of radon testers, smoke detectors, fire extinguishers, and other devices to ensure personal safety.

OUR FAMILIES

- ▶ Using data from the 2000 U.S. Census, Madison County families can be described as follows:²
- 18,218 families reside in the county.
- 2,204 families (12%) live below poverty level.
- Median family income is \$41,383.
- **546** grandparents are responsible for the care of their grandchildren.



According to the Kentucky Cabinet for Health and Family Services, **4,652** people in Madison County receive food stamps. The average family food stamp benefit is **\$226.44** per month.⁷

In the county, **38** children live in out-of-home care.⁸

In 2005, there were **219** incidents of adult abuse and **98** incidents of child abuse.⁹

As a result of participation in Madison County Extension programs:¹

- 6,423 adults and youth improved their ability to make informed and effective decisions
- 788 people adopted money management practices to reduce debt and/or increase savings.
- 1,099 people increased their knowledge and skills related to parenting and personal relationships.

SOURCES

- ¹ Kentucky Cooperative Extension Service, Impacting Reporting, FY2009.
- ² U.S. Bureau of the Census, Census 2000.
- ³ Kentucky Office of Employment and Training, Kentucky Labor Force Estimates, August 2009.
- ⁴TransUnion LLC., Trend Data, Quarter 1 2009.
- ⁵ Kentucky Administrative Office of the Courts, November, 2009.
- ⁶ Kentucky Institute of Medicine, The Health of Kentucky: A County Assessment, 2007.
- ⁷ Kentucky Cabinet for Health and Family Services, Data Book, June 2008.
- ⁸ Annie E. Casey Foundation, Kentucky KIDS COUNT, 2005.
- ⁹ Kentucky Department for Public Health, County Health Priorities, 2004.