

#### **FAYETTE COUNTY**

Amelia Brown and Diana Doggett, County Extension Agents, Family & Consumer Sciences



### BUILDING STRONG FAMILIES FOR KENTUCKY

### **OUR FOCUS**


► Family and Consumer Sciences Extension is committed to improving the quality of life for individuals and families in Fayette County resulting in strong families for Kentucky. Educational programs focus on:

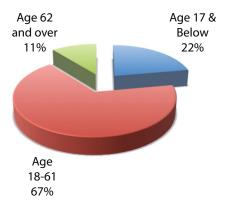
Making Beneficial Lifestyle Choices
Nurturing Families
Embracing Life as You Age
Securing Financial Stability
Promoting Healthy Homes and Communities
Accessing Nutritious Food
Empowering Community Leaders

Family and Consumer Sciences Extension made **61,600** contacts with Fayette County families during 2008-2009.<sup>1</sup>

### **OUR PEOPLE**

Figure 1. Population by Age Group<sup>2</sup> (n=260,512)





### **SPOTLIGHT ON...**

# PROMOTING HEALTHY HOMES AND COMMUNITIES

o help improve the overall health and well-being of Fayette County citizens, Fayette County Extension partnered with Central Bank and Quantrell Cadillac to present "Weight, The Reality Series," a 10-week program aimed at helping people lose weight and get regular physical activity. Weekly weigh-ins and a 45-minute lesson were presented to employees at both worksites. To celebrate success, a weekly "Biggest Loser" was named. More than 50 employees lost a total of 214.3 pounds. The participants were evaluated at the midpoint and at the conclusion of the program. Weekly prizes included weights, pedometers, water bottles, t-shirts and workout videos, and at the conclusion of both programs, grand prizes totaling more than \$1,000 were awarded.





#### **OUR COMMUNITY**

► Unemployment rates are a key economic indicator. In August 2009, the rate of unemployment in Fayette County was 8.2%.<sup>3</sup>

Mortgage and bank card delinquency rates and foreclosure filings are important financial indicators of community wellbeing. In Fayette

## As a result of participation in Fayette County Extension programs:<sup>1</sup>

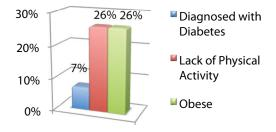
- 493 people were involved in addressing issues of their community.
- 367 people increased their knowledge of governmental process.
- **1,249** people were prepared to enter the work force.

County, **2.49%** of mortgages are 90-days delinquent and 60-day bank card delinquency rates have increased by **1.31%**. In a one-year period (October 2008 through October 2009), **910** foreclosures were filed. 5

Access to health insurance is another important factor contributing to family well-being. In Fayette County, **13%** of the people under age 65 are uninsured.<sup>6</sup>

### **OUR HEALTH**

► The health of our people contributes to quality of life. The chart below illustrates health risks of adults in Fayette County. *Figure 2. Health Risks.*<sup>6</sup>




### As a result of participation in Fayette County Extension programs:<sup>1</sup>

- 7,137 people increased knowledge of practices to maintain health and well-being.
- **1,042** people increased knowledge of safe practices to store, handle, and prepare food.
- 2,722 people implemented practices to maintain health and well-being.

#### **OUR FAMILIES**

- ► Using data from the 2000 U.S. Census, Fayette County families can be described as follows:<sup>2</sup>
- 62,955 families reside in the county.
- 5,218 families (8.2%) live below poverty level.
- Median family income is \$53,264.
- **1,946** grandparents are responsible for the care of their grandchildren.



According to the Kentucky Cabinet for Health and Family Services, 11,488 people in Fayette County receive food stamps. The average family food stamp benefit is \$223.17 per month.<sup>7</sup>

In the county, 1,027 children live in out-of-home

care.8 In 2005, there were **1,233** incidents of adult abuse and **962** incidents of child abuse.9

## As a result of participation in Fayette County Extension programs:<sup>1</sup>

- 6,336 adults and youth improved their ability to make informed and effective decisions.
- 726 people increased their knowledge and skills related to parenting and personal relationships.
- 1,352 adult or child care providers increased their knowledge and skills related to age appropriate care.

#### **SOURCES**

- <sup>1</sup> Kentucky Cooperative Extension Service, Impacting Reporting, FY2009.
- <sup>2</sup> U.S. Bureau of the Census, Census 2000.
- $^{\rm 3}$  Kentucky Office of Employment and Training, Kentucky Labor Force Estimates, August 2009.
- <sup>4</sup>TransUnion LLC., Trend Data, Quarter 1 2009.
- <sup>5</sup> Kentucky Administrative Office of the Courts, November, 2009.
- <sup>6</sup> Kentucky Institute of Medicine, The Health of Kentucky: A County Assessment, 2007.
- <sup>7</sup> Kentucky Cabinet for Health and Family Services, Data Book, June 2008.
- <sup>8</sup> Annie E. Casey Foundation, Kentucky KIDS COUNT, 2005.
- <sup>9</sup> Kentucky Department for Public Health, County Health Priorities, 2004.