

CARTER COUNTY Whitney Morrow, County Extension Agent *Family & Consumer Sciences*



BUILDING STRONG FAMILIES FOR KENTUCKY

OUR FOCUS

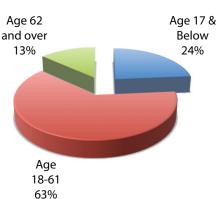
Family and Consumer Sciences Extension is committed to improving the quality of life for individuals and families in Carter County resulting in strong families for Kentucky. Educational programs focus on:

Making Beneficial Lifestyle Choices Nurturing Families Embracing Life as You Age Securing Financial Stability Promoting Healthy Homes and Communities Accessing Nutritious Food Empowering Community Leaders

OUR PEOPLE

Figure 1. Population by Age Group² (n=27,454)

2008 estimates from the 2000
U.S. Census reported total population as 27,454.² The graph on the right indicates the percentage by age group.



SPOTLIGHT ON...

ACCESSING NUTRITIOUS FOOD

he East Carter Middle School Family and Consumer Science teacher and the Carter County 4-H Youth Development Agent worked together to encourage healthy eating habits in 550 middle school students. The teacher and 4-H agent both used materials from Extension's Nutrition Education Program, Professor Popcorn, Jump Into Foods and Fitness, Super Star Chef, and MyPyramid to introduce the importance of good nutrition. Evaluations revealed 66% of students tried a new fruit or vegetable during the taste test session, 60% of those students liked a food that they tried and would eat it again, and 22% of the students reported eating a fruit or vegetable at home that they had first tried during that taste test session.¹





Agriculture and Natural Resources • Family and Consumer Sciences • 4-H Youth Development • Community and Leadership Development

OUR COMMUNITY

Unemployment rates are a key economic indicator. In August 2009, the rate of unemployment in Carter County was 14.1%³

Mortgage and bank card delinguency rates and foreclosure filings are important financial indicators of community well-being. In Carter County,

As a result of participation in Carter County **Extension programs:**¹

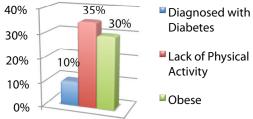
- 59 people were involved in addressing issues of their community.
- 18 people increased their knowledge of governmental process.
- 520 people expanded their knowledge of economic development.

1.48% of mortgages are 90-days delinguent and 60-day bank card delinguency rates have increased by **2.56%.**⁴ In a one-year period (October 2008 through October 2009), 2 foreclosures were filed.⁵

Access to health insurance is another important factor contributing to family well-being. In Carter County, 17% of the people under age 65 are uninsured.⁶

OUR HEALTH

The health of our people contributes to guality of life. The chart below illustrates health risks of adults in Carter County. Figure 2. Health Risks.⁶




- Diabetes
- Lack of Physical Activity

As a result of participation in **Carter County Extension programs:**¹

- 575 people increased knowledge of practices to maintain health and well-being.
- 235 people made lifestyle changes to improve health.
- 590 people increased knowledge of safe practices to store, handle, and prepare food.

OUR FAMILIES

- Using data from the 2000 U.S. Census, Carter County families can be described as follows:²
- •7,741 families reside in the county.
- 1,493 families (19.2%) live below poverty level.
- Median family income is \$31,278.
- 163 grandparents are responsible for the care of their grandchildren.



According to the Kentucky Cabinet for Health and Family Services, 2,748 people in **Carter County** receive food stamps. The average family food stamp benefit is **\$227.37** per month.7

In the county, 72 children live in out-of-home care.8

In 2005, there were **76** incidents of adult abuse and 130 incidents of child abuse.9

As a result of participation in Carter County Extension programs:¹

- **433** adults and youth improved their ability to make informed and effective decisions.
- 6 people adopted money management practices to reduce debt and/or increase savings.
- 433 adults and youth improved practical living skills.

SOURCES

- Kentucky Cooperative Extension Service, Impacting Reporting, FY2009. ² U.S. Bureau of the Census, Census 2000.
- ³ Kentucky Office of Employment and Training, Kentucky Labor Force Estimates,
- August 2009.
- ⁴ TransUnion LLC., Trend Data, Quarter 1 2009.
- ⁵ Kentucky Administrative Office of the Courts, November, 2009.
- ⁶ Kentucky Institute of Medicine, The Health of Kentucky: A County Assessment, 2007.
- 7 Kentucky Cabinet for Health and Family Services, Data Book, June 2008. ⁸ Annie E. Casey Foundation, Kentucky KIDS COUNT, 2005.
- ⁹ Kentucky Department for Public Health, County Health Priorities, 2004.