

BREATHITT COUNTY

Martha Yount, County Extension Agent Family & Consumer Sciences



BUILDING STRONG FAMILIES FOR KENTUCKY

OUR FOCUS

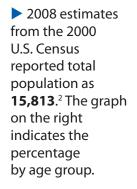
► Family and Consumer Sciences Extension is committed to improving the quality of life for individuals and families in Breathitt County resulting in strong families for Kentucky. Educational programs focus on:

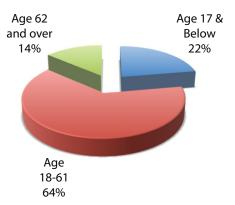
Making Beneficial Lifestyle Choices
Nurturing Families
Embracing Life as You Age
Securing Financial Stability
Promoting Healthy Homes and Communities
Accessing Nutritious Food
Empowering Community Leaders

Family and Consumer Sciences Extension made **14,474** contacts with Breathitt County families during 2008-2009.¹

OUR PEOPLE

Figure 1. Population by Age Group² (n=15,813)





SPOTLIGHT ON...

NURTURING FAMILIES

n order to address poor literacy rates in Breathitt County an Extension Homemaker Leader training entitled "Feeding Hungry Young Minds Through Storybook Adventures" was taught in 8 counties and reached 61 leaders. Those attending learned the importance of early literacy activities, listened to several examples of children's literature, and had a hands-on experience with children's activities that partnered with the books. Evaluations showed 86% planned to encourage parents and grandparents to read to young children. In addition, the LEAP (Literacy, Eat-

ing, Activity for Primary) program was used with 10 preschool classrooms for a total of 220 students. This program combines reading with food tasting activities.1





OUR COMMUNITY

► Unemployment rates are a key economic indicator. In August 2009, the rate of unemployment in Breathitt County was 10.7%.³

Mortgage and bank card delinquency rates and foreclosure filings are important financial indicators of community wellbeing. In Breathitt

As a result of participation in Breathitt County Extension programs:¹

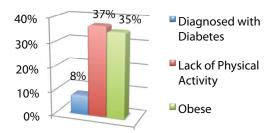
- 382 people were involved in addressing issues of their community.
- 589 people increased their knowledge of governmental process.
- **155** people were prepared to enter the work force.

County, **0.65%** of mortgages are 90-days delinquent and 60-day bank card delinquency rates have increased by **1.51%**. In a one-year period (October 2008 through October 2009), **4** foreclosures were filed. 5

Access to health insurance is another important factor contributing to family well-being. In Breathitt County, **21%** of the people under age 65 are uninsured.⁶

OUR HEALTH

► The health of our people contributes to quality of life. The chart below illustrates health risks of adults in Breathitt County. *Figure 2. Health Risks.*⁶




As a result of participation in Breathitt County Extension programs:¹

- 136 people increased knowledge and practices to maintain health and well-being.
- **569** people increased knowledge of safe practices to store, handle, and prepare food.
- **322** people developed skills to access affordable food.

OUR FAMILIES

- ➤ Using data from the 2000 U.S. Census, Breathitt County families can be described as follows:²
- 4,541 families reside in the county.
- 1,279 families (28.1%) live below poverty level.
- Median family income is \$23,721.
- **181** grandparents are responsible for the care of their grandchildren.



According to the Kentucky Cabinet for Health and Family Services, **2,480** people in Breathitt County receive food stamps. The average family food stamp benefit is **\$183.13** per month.⁷

In the county, **91** children live in out-of-home care.⁸

In 2005, there were **45** incidents of adult abuse and **139** incidents of child abuse.

As a result of participation in Breathitt County Extension programs:¹

- 42 people adopted money management practices to reduce debt and/or increase savings.
- **61** people increased their knowledge and skills related to parenting and personal relationships.
- **255** adults and youth improved practical living skills.

SOURCES

- ¹ Kentucky Cooperative Extension Service, Impacting Reporting, FY2009.
- ² U.S. Bureau of the Census, Census 2000.
- ³ Kentucky Office of Employment and Training, Kentucky Labor Force Estimates, August 2009.
- ⁴TransUnion LLC., Trend Data, Quarter 1 2009.
- ⁵ Kentucky Administrative Office of the Courts, November, 2009.
- $^{\rm 6}$ Kentucky Institute of Medicine, The Health of Kentucky: A County Assessment, 2007.
- ⁷ Kentucky Cabinet for Health and Family Services, Data Book, June 2008.
- 8 Annie E. Casey Foundation, Kentucky KIDS COUNT, 2005.
- ⁹ Kentucky Department for Public Health, County Health Priorities, 2004.